

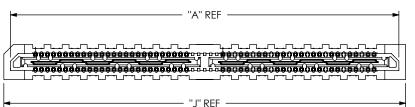
* = NOT ENGINEERING APPROVED

-036, -052

*-054, *-078

-05.0 & -07.0

-05.0 & -07.0



24.08 [0.948]

36.48 [1.426]

TABLE 7			
POSITION	"ل"		
-018, -026		[1.116]	
-036, -052	53.15	[2.093]	
**-054, **-078	77.95	[3.069]	

** = NOT AVAILABLE IN -02.0 LEAD STYLE

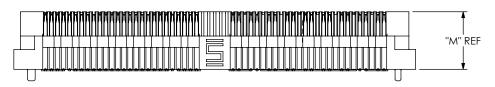
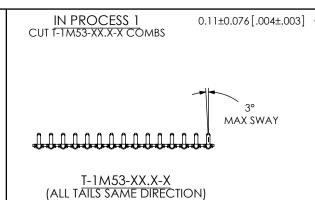
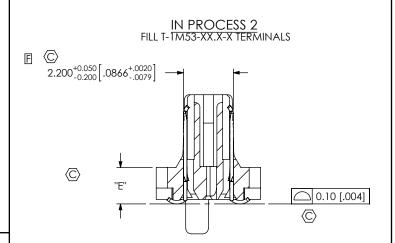


FIG 3 (QRM8-052-05.0-X-D-A SHOWN) (SAME AS FIG 1 EXCEPT AS SHOWN)

F:\DWG\MISC\MKTG\QRM8-XXX-XX.X-X-D-XX-A-XX-MKT.SLDDRW





PROPRIETARY NOTE

THIS DOCUMENT CONTAINS INFORMATION CONFIDENTIAL AND PROPRIETARY TO SAMTEC, INC. AND SHALL NOT BE REPRODUCED OR TRANSFERRED TO OTHER DOCUMENTS OR DISCLOSED TO OTHERS OR LISED FOR ANY PURPOSE OTHER THAN THAT WHICH IT WAS OBTAINED WITHOUT THE EXPRESSED WRITTEN CONSENT OF SAMTEC, INC.

DO NOT SCALE DRAWING

SHEET SCALE: 2:1




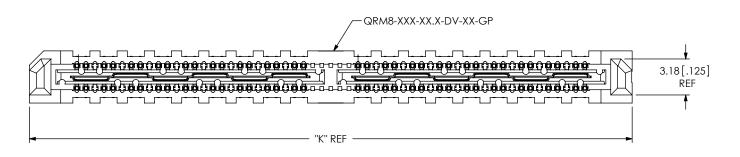
520 PARK EAST BLVD, NEW ALBANY, IN 47150 PHONE: 812-944-6733 FAX: 812-948-5047 e-Mail: info@SAMTEC.com

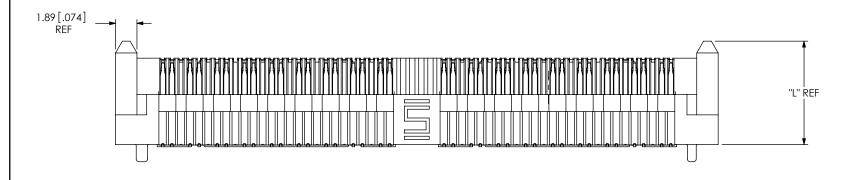
.8MM Q-RATE TERMINAL ASSEMBLY

QRM8-XXX-XX.X-X-D-XX-A-XX

BY: CLAY W 8/27/2008 SHEET 2 OF 4







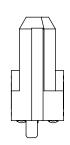


FIG 4 (QRM8-052-05.0-X-D-A-GP SHOWN) (SAME AS FIG 2 EXCEPT AS SHOWN)

TABLE 8		
POSITION	"K"	
-018, -026	28.35 [1.116]	
-036, -052	53.15 [2.093]	
**-054, **-078	77.95 [3.069]	

^{* =} NOT AVAILABLE IN -02.0 LEADSTYLE

TABLE 9		
LEAD STYLE	<u>"</u> L"	
-02.0	6.12 [0.241]	
-05.0	9.12 [0.359]	
-07.0	11.12 [0.438]	

PROPRIETARY NOTE

THIS DOCUMENT CONTAINS INFORMATION CONFIDENTIAL AND PROPRIETARY 10 SAMITEC, INC. AND SHALL NOT BE REPRODUCED OR TRANSFERRED TO OTHER DOCUMENTS OR DISCLOSED TO OTHERS OR USED FOR ANY PURPOSE OTHER THAN THAT WHICH IT WAS OBTAINED WITHOUT THE EXPRESSED WRITTEN CONSENT OF SAMITEC, INC.

DO NOT SCALE DRAWING

SHEET SCALE: 1:0.333333



520 PARK EAST BLVD, NEW ALBANY, IN 47150 PHONE: 812-944-6733 FAX: 812-948-5047 e-Mail: info@SAMTEC.com code: 55322

DESCRIPTION:

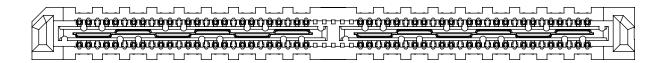
.8MM Q-RATE TERMINAL ASSEMBLY

DWG. NO.

QRM8-XXX-XX.X-X-D-XX-A-XX

BY: CLAY W 8/27/2008 SHEET 3 OF 4





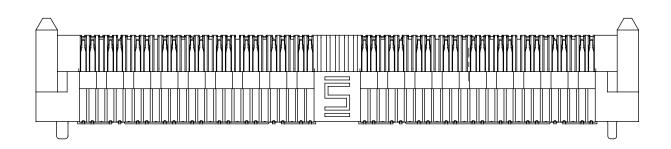
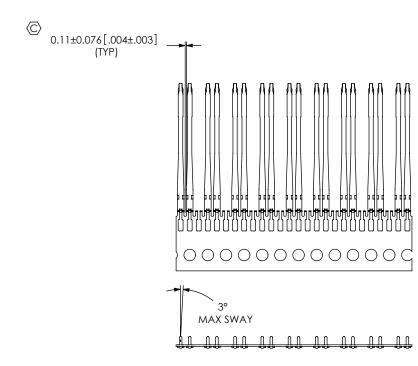


FIG 5 (QRM8-036-05.0-X-D-DP-A-GP SHOWN) (SAME AS FIG 4 EXCEPT AS SHOWN)



IN PROCESS 3 CUT T-1M53-XX.X-X COMBS

(FOR QRM8-XXX-XX.X-D-DP-A-XX)

PROPRIETARY NOTE

THIS DOCUMENT CONTAINS INFORMATION CONFIDENTIAL AND PROPRIETARY TO SAMTEC, INC. AND SHALL NOT BE REPRODUCED OR TRANSFERRED TO OTHER DOCUMENTS OR DISCLOSED TO OTHERS OR USED FOR ANY PURPOSE OTHER THAN THAT WHICH IT WAS OBTAINED WITHOUT THE EXPRESSED WRITTEN CONSENT OF SAMTEC, INC.

DO NOT SCALE DRAWING

SHEET SCALE: 2:1



520 PARK EAST BLVD, NEW ALBANY, IN 47150 PHONE: 812-944-6733 FAX: 812-948-5047 e-Mail: info@SAMTEC.com code: 55322

DESCRIPTION:

.8MM Q-RATE TERMINAL ASSEMBLY

DWG. NO.

QRM8-XXX-XX.X-X-D-XX-A-XX

BY: CLAY W 8/27/2008 SHEET 4 OF 4

F:\DWG\MISC\MKTG\QRM8-XXX-XX.X-X-D-XX-A-XX-MKT.SLDDRW